

What is eDofE? How does it work?

Completing DofE...

You record your progress for your Volunteering, Skill and Physical on www.edofe.org



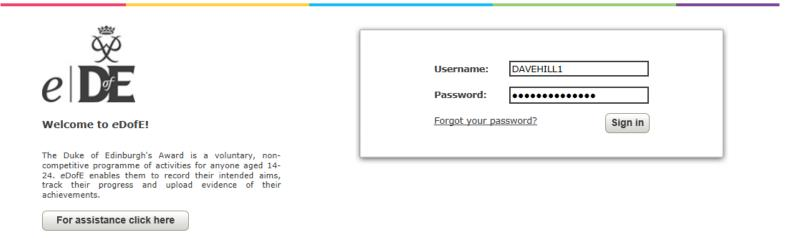
Activity Ideas – Visit <u>www.dofe.org</u>

Remember...

- You can do your activities on your own or with friends.
- Your activities should average 1 hour a week.
- You can work on sections concurrently or consecutively
- School lessons and paid employment don't count.

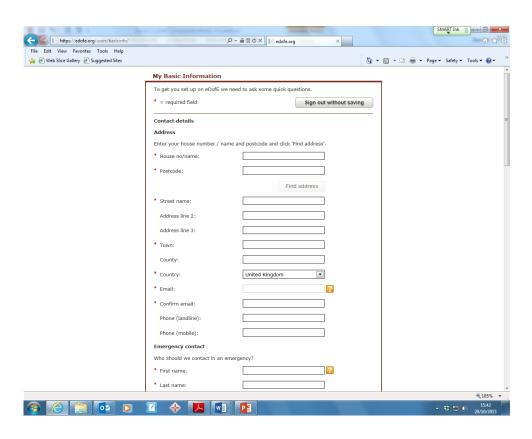
Logon at www.edofe.org. You will get sent login details soon to the email address on your enrolment form.

If you did Bronze last year you have the same login details.

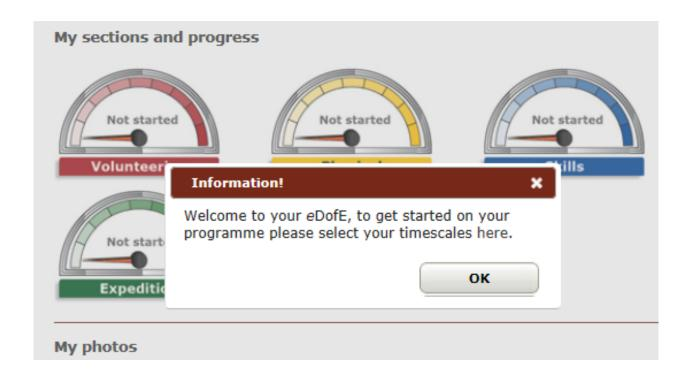


Your leader will be able to remind you your username. Often your password is initially set as your date of birth *ddmmyyyy*

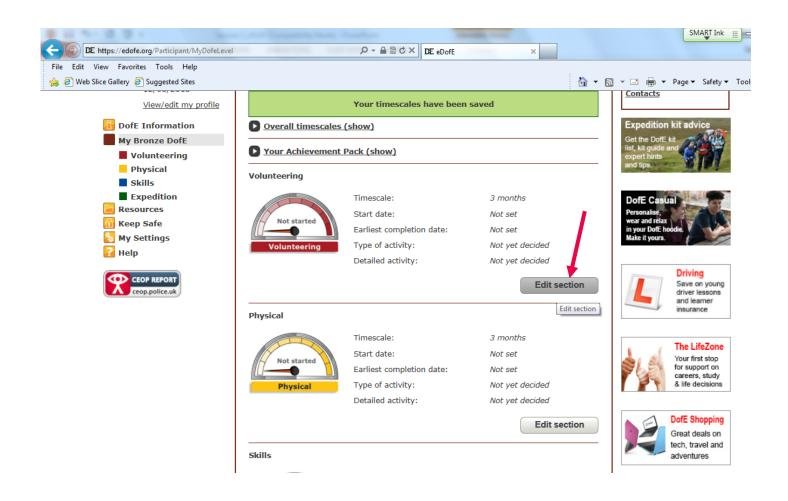
The first time you logon you will be asked to fill out some personal details and change your password.



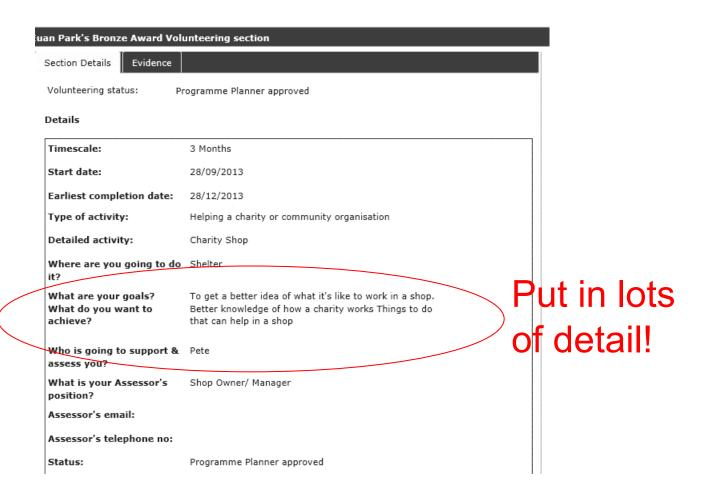
Set your timescales...Bronze you do one section for 6 months and 2 sections for 3 months. You can change this later.



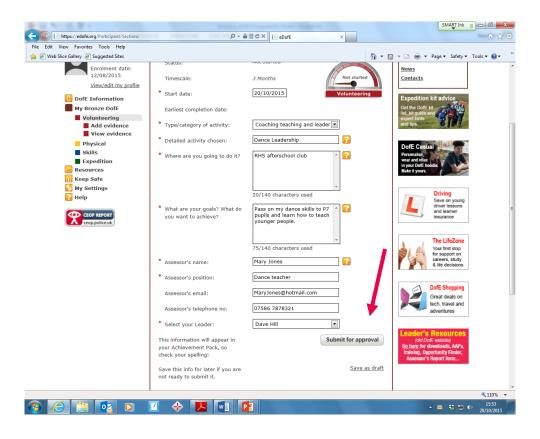
Add info about your choices by clicking 'edit section'



Make sure you put in clear goals.

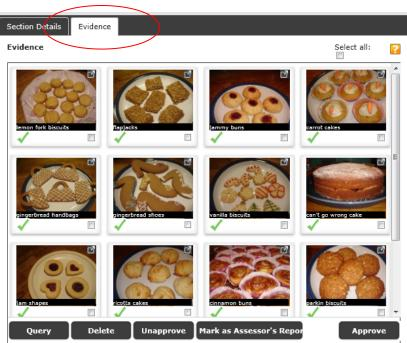


Once filled in select 'submit for approval'. This sends your plan to your DofE leader who will check it.



As you're doing your section, upload evidence. This can be pictures, text, diary entries, videos, certificates etc etc.

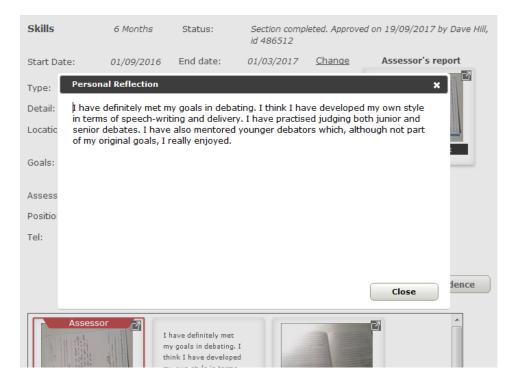




Add at least 5 bits of evidence for each section

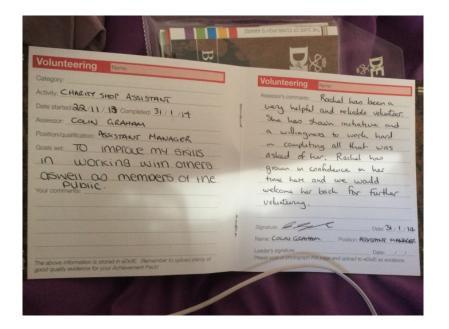
For Silver and Gold you also need a personal reflection

This is a few sentences of text evidence about what you did, how you got on, what you achieved etc. A section can't be signed of without this.



When you finish your time period you need to get your assessor to fill in a short report.

In book or



online @ dofe.org/assessor/

🁍 🞒 We	eb Slice Gallery 👂 Suggested Sites	Cymraeg Shoo FAOs Contact Us
	THE DUKE OF EDINBURGH'S AWARD	Donate now
	Home Doing your DofE Leaders Parents Shop Support us About us You are here: Home > Assessor Report	Press eDofE sign in
	Assessor Report As an Assessor you can add your report directly into the participant's online abuff account from here. All you need to the participant's double 10 number, their Award level (Bronze, Silver or Gold) and the section you are assessing them for (Volunteering, Physical, Stall, Expedition or Residential). Please sale Assessor Commission and Assessor Stall Physical Stall, Expedition or Residential, Please sale For commission advanticative to the participant's Office ladder for assertion Starte below deaded to	NOTE: If you have a problem with the CAPTCHA code, please use a different device/network/browser and this should solve the issue. What to include in your report
	the participant's account. We ask for your email address and phone number to enable their DOE Ladder to contain you should they with to discusy your seamment with you. Please remember to keep your comments positive and encouraging. Thank you for supporting young people with their activities. All fields marked * are mandatory.	Please describe the achievements of the participant as they undertook this section. Say how they met their goals, what skills they have developed and
	Participant's ID number:	mention any memorable things that they accomplished. Please include the start and end dates
	Participant's name: "Please select. Check #	that the young person undertook their activity, Expedition Assessors: Please include your assessor accreditation number and (if applicable) the team's expedition notification number in your report. Please remember to keep your



Good Luck!